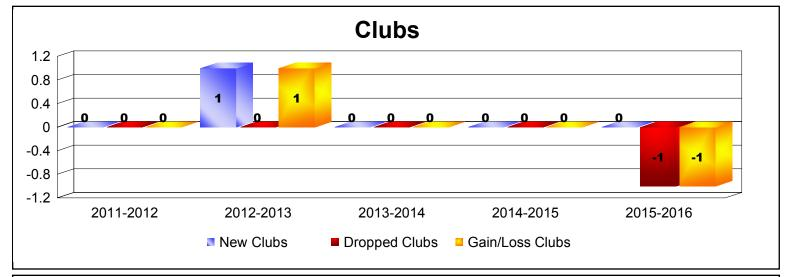
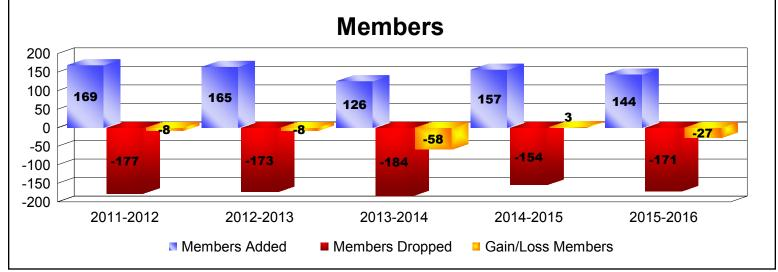
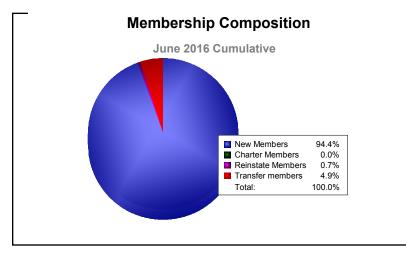
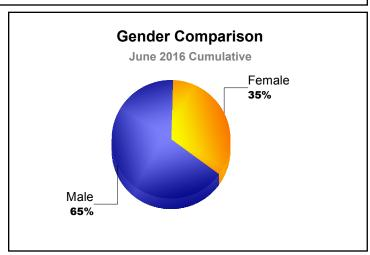
District 29 L As of June 2016 Cumulative

Year	New Clubs	Dropped Clubs	Gain/ Loss Clubs	New Members	Charter Members	Reinstate Members	Transfer Members	Total Member Added	Total Members Dropped	Gain/ Loss Members
2011-2012	0	0	0	149	0	16	4	169	-177	-8
2012-2013	1	0	1	130	24	4	7	165	-173	-8
2013-2014	0	0	0	109	0	10	7	126	-184	-58
2014-2015	0	0	0	138	3	7	9	157	-154	3
2015-2016	0	-1	-1	136	0	1	7	144	-171	-27
Average	0	0	0	132	5	8	7	152	-172	-20









MBR0065 Page 1 of 1 9/15/2016 10:45:08AM